# **HUFFAKER ELEMENTARY SCHOOL**

2023-2024 SCHOOL PERFORMANCE PLAN



### **Student Success Goal**

By the 2024 Smarter Balanced Assessment (SBAC), Math proficiency will grow from 43% in 2023 to 52% in 2024.

\_\_\_\_\_

To support students to achieve this goal, we will:

- 1. Use i-Ready Diagnostic results to identify 3rd 5th grade students projected to pass the SBAC at a level 3.
- 2. Create an intervention schedule for students to engage in i-Ready lessons.
- 3. Create a monthly schedule to track student engagement, tests passed, and progress towards SBAC ready.
- 4. Create agenda item to discuss student proficiency during weekly Professional Learning Communities (PLC).

# Student, Staff, and Family Partnerships Goal

By the end of May 2024, Huffaker's chronic absenteeism reduced by 10% from the 2023 chronic absenteeism data of 11%.

\_\_\_\_\_

To support students and families to achieve this goal, we will:

- 1. Dean will greet students and their families coming to school tardy at the start of the school day.
- 2. District Re-engagement facilitators attend both 3-5 and K-2 Back to School Nights.
- 3. Daily attendance calls made to families.
- 4. Students at school and on-time, lead morning announcements.

## **Resources for Parents and Families**

# Quick Tips for Parents and Families

**Get involved!** Contact Lea Anderson for information about volunteering with our school.

**Stay connected!** Let the front office know if your phone number, email, or home address has changed.

Know your child's teachers! We are here to support your child's learning journey.

### **Resource Links**

#### **Infinite Campus Parent Portal**

See your child's grades, assignments, attendance information and important updates

www.washoeschools.net/ICparent

#### **Family Resource Centers**

Basic needs assistance, resource referrals, and help with accessing services like SNAP www.washoeschools.net/FRC

#### **Care Solace**

Free and confidential help to access mental health care providers in your community

www.washoeschools.net/Care

# Huffaker Elementary





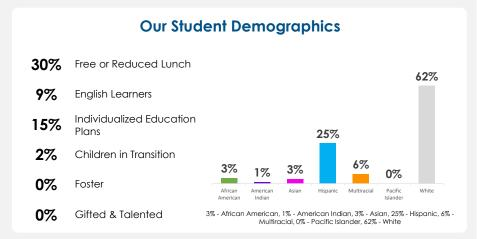
#### **OUR WCSD PROMISE**

We will know every student by NAME, STRENGTH AND NEED so they graduate prepared for the future they choose and we will deliver on this promise in partnership with our FAMILIES and COMMUNITY.



**Total Enrollment** 

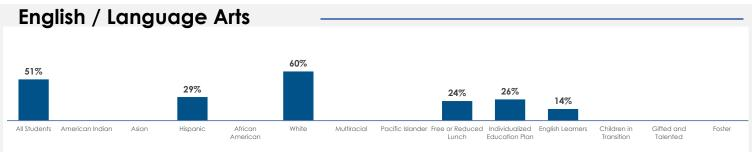
320



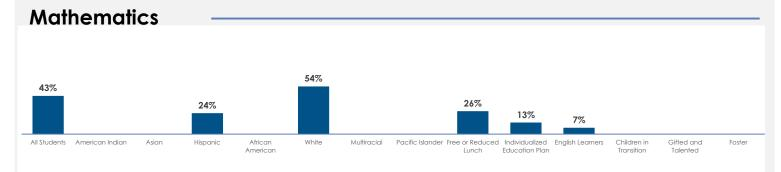


# Smarter Balanced Assessment Percent Achieving 'At or Above' Standard





English / Language Arts: Percentage achieving "At or Above" standard (2022-2023): 51% - All Students, \* - American Indian, \* - Asian, 29% - Hispanic, \* - African American, 60% - White, \* - Multiracial, \* - Pacific Islander, 24% - Free or Reduced Lunch, 26% - Individualized Education Plan, 14% - English Learners, \* - Children in Transition, \* - Gifted and Talented, \* - Foster



Mathematics: Percentage achieving "At or Above" standard (2022-2023): 43% - All Students, \* - American Indian, \* - Asian, 24% - Hispanic, \* - African American, 54% - White, \* - Multiracial, \* - Pacific Islander, 26% - Free or Reduced Lunch, 13% - Individualized Education Plan, 7% - English Learners, \* - Children in Transition, \* - Gifted and Talented, \* - Foster



23%

Percentage of students achieving 'At or Above' Standard



11%

Percentage of students missing 10% or more of school days

Scan to see more data!



<sup>\*</sup> Data are intentionally left blank when the student population that makes up the data point are less than 10 (N < 10).